





# free your imagination

Undulating flame visuals, dancing seemingly impossibly amongst a deep bed of realistic logs or shining crystals, make the Skope one of the most captivating electric fires ever created.

But the Skope doesn't just deliver mesmerising effects and a fireside glow. Designed with the very latest LED technologies and offering a choice of stunning fuel beds, this innovative electric fire range lets you decide on the perfect ambience to suit your mood - with only your imagination to hold you back.











# choosing your skope...

skope outset

for a multi-sided fire

Pages 22-27

skope inset for a hole in the wall fire

#### Pages 12-21



Skope Inset fires are offered in four sizes and are designed to be built into the wall for a minimalist installation that integrates seamlessly with your interior.

## key features



Multiple Flame Effects



stunning visuals.

Thermostatic Remote Control

Skope Outset fires allow you to create

installation, for a unique focal point that

a bespoke two sided or three sided

provides a panoramic view of the









trento suite for skope outset fires

#### Pages 28-31



The stylish Trento Suite is available for both sizes of the Outset Skope, offering an easily installable, hang on the wall fire that can be selected in a number of two or three sided configurations.

# inspiring flames and fuel effects

Conjuring dramatic flame effects, sparkling embers and an enchanting ambience, the Skope's ground breaking lighting systems effortlessly create the magic of a real fire... and much more.

6

# immersive lighting system

Skope fires use Gazco's Chromalight triple lighting system to create a mesmerising display with almost endless possibilities.

Vivid flame effects are projected to appear amongst the fuel bed for a deep, three-dimensional display and can be set to natural amber, striking blue or even a combination of the two.

Each flame colour is enhanced with matching downlighting, which bathes the fuel bed in either warming amber or cool white for a truly immersive display.

Powerful Chromalight up-lighting illuminates the fuel effects from below, providing relaxing, mood-enhancing ambience whether set to amber, for an authentic glowing ember bed, or one the 13 other atmospheric colour choices. Fuel bed lighting can also transition through each vivid colour for a gradually changing spectrum that provides the ultimate wow factor.



- Choice of three flame effects
- 2 Immersive down lighting
- A selection of 13 vivid fuel bed colours





# finalist for best heating product

Shortlisted for the esteemed BuildIt award for Best Heating Product, the Skope has wowed judges with its contemporary aesthetics and breath-taking visuals.

# customisable fuel bed

Every Skope fire comes with a varied selection of fuel effects that transform the fire's look and feel. The highly realistic log selection (pictured left) offers a traditional wood fire aesthetic, and when positioned on the bed of clear and grey pebbles looks just like a real fire.

Alternatively, the Crystal-Ice effect fuel bed (pictured right) creates an ultra-contemporary



vibe, particularly when paired with the blue flame setting and the many vibrant Chromalight up-lighting colour options.

Whichever fuel bed you choose, the fire's easily removable glass front allows you to quickly mix and match any of the assortment of effects you wish, for your own bespoke display.



# creative control

The Skope's advanced thermostatic handset gives you full control over the fire's host of features. Flames, fuel bed lighting and ambient heating can all be controlled independently to create the desired atmosphere, with or without heat.

Innovative energy saving features let you 'set and forget' the Skope to turn heating on or off automatically, as well as intelligently manage the heat output to minimise energy use, allowing you to completely immerse yourself in the visual effects.





### flame options

**JAZCO** 

Select Amber, Blue or Amber & Blue flames to suit your mood, with five brightness settings for each colour to give you the perfect ambience.

### chromalight fuel bed lighting

Choose from 13 different vibrant colours to illuminate the Skope's striking fuel bed, which can be fine-tuned with five brightness levels.



Alternatively, you can opt for a gradually changing spectrum as the fuel bed lighting cycles through each colour.

### thermostatic ambient heating

Select the optimum room temperature you desire and your Skope does the rest for you. Choose between 15°C and 25°C degrees, and depending on the ambient temperature the Skope will reach the desired level as efficiently as possible.

### comfort temperature

Comfort Temperature lets you set the thermostat as you would your central heating, with Eco and Boost settings, which offer further freedom to adjust the temperature by +/- 4°C if desired.

## heating advance mode

You can manually advance any pre-set heating cycle to either come on or turn off before the programmed time without disrupting daily or weekly scheduling.

#### adaptive start control

Adaptive Start allows the Skope to automatically turn on up to 45 minutes in advance of a pre-set time to reach your desired temperature when you want.

### daily and weekly heating

Set the Skope to turn on to provide heat at certain times of the day, or even days of the week, using the handset's Daily and Weekly Timer control functions.

#### open window detection

A sudden drop of temperature of 4°C or more within five minutes, like that caused by an open window, will automatically turn off the Skope's heat to save energy. Heating can easily be resumed simply by pressing the heat button, or allowing the room's temperature to rise by closing the window.

The Skope's innovative energy saving features make it compliant with stringent 2018 Ecodesign energy product standards.

\*\*\*\*\*\*



# complete peace of mind

10

Skope 70W Outset Trento Centred with Log & Pebble fuel effects and two decorative columns

## the gazco pedigree

When you choose Gazco, quality and technology are assured. From contemporary hang on the wall fires to traditional stoves, Gazco are committed to creating the ultimate in flame effect fires. Our research and development laboratories are amongst the most advanced in the industry, ensuring that the very latest innovations are incorporated into our products.

Gazco is part of the Stovax Group who offer a prestigious product range, which includes everything from the traditional to the ultra-contemporary in a wide array of styles and sizes. Whether your choice is solid fuel, gas, or electric you can be sure to find a stove or fireplace from our range to add the perfect warmth and character to your home. Full details of the Stovax Group's range of products can be found at www.stovax.com.

Gazco is an ISO9001 accredited company. Our rigorous quality control system ensures that all our appliances comply with British Safety Standards as well as stringent European regulations. All fires in this brochure are CE marked. This means they have been independently tested to exacting European standards.



## expert retailer network

We take great care to ensure that our fires are designed, tested and manufactured to the highest possible quality and safety standards. We are just as concerned to make certain that they are sold and installed correctly so that you will enjoy years of pleasure from your purchase.

Accordingly, you will find our products are only available from experienced, independent retailers who will be happy to show you a selection of models locally in their showrooms, often fully operational. These independent retailers will discuss your individual requirements covering both technical issues and design, to ensure that you select the most appropriate product for your home. They will also be able to advise on, or assist with, the installation process as well as help provide any after-sales support and servicing your appliance may require in the future.

Whilst we encourage our retailers to promote fireplace products and their outlets via the internet, we do not believe suitable levels of customer care and satisfaction can be obtained from purchasing the product only online and we would strongly recommend that you consider this when undertaking your research and making a purchasing decision. Furthermore, please be aware that we do not offer technical support (beyond our statutory responsibilities) to products bought via nationwide online sales, where this support would normally be offered by one of our qualified, independent retailers.

In addition, Gazco fires purchased from within our Expert Retailer Network will have the additional benefit of an extended warranty period, subject to terms and conditions. Full details can be found at www.gazco.com.

## warranty information

Your Gazco retailer will provide you with a Two Year Warranty for your new electric fire providing it is registered with Gazco. Please note this warranty excludes certain consumable parts. Fires purchased outside of Gazco's Expert Retailer Network will carry a standard One Year Non-Extendable Warranty. Full warranty details, terms and conditions are available at www.gazco.com.



# experience the skope

To truly experience the Skope's realistic flame and enchanting lighting effects, view our short showcase video by scanning the QR code with your mobile device or visiting **www.gazco.com/skope**. Alternatively, you can visit your local expert retailer to see the Skope first-hand!



# skope inset fires



Skope Inset fires create minimalist, hole-in-the-wall installations for a clean and contemporary, built-in aesthetic. Offered in a choice of four sizes from the smallest 85R to the commanding 195R, Inset models are suitable for a broad range of settings from the lounge to the bedroom. Each size features the Skope's powerful Chromalight Immersive LED technology, assortment of feature fuel effects, and advanced Thermostatic handset.

# dimensions

	Width	Height
skope 85R	900mm	380mm
skope 105R	1100mm	380mm
skope 135R	1400mm	380mm
skope 195R	2000mm	380mm

Dimensions given are those overall visible upon installation. For more detailed technical information please see pages 32 -33.

## key features

DESIGN COMPLIANT





skope inset 85R



skope inset 105R



skope inset 135R




skope inset 195R









# skope inset



- Chromalight Immersive LED system
- Three different flame options: Amber, Blue, Amber with Blue Accent
- Flames and fuel effect lighting can be enjoyed without the heat
- 13 Different fuel bed lighting colours
- Choice of fuel effects that can be mixed and matched including Logs, grey & clear
  Pebbles and large & small Crystal-Ice
- Thermostatic remote control for ambient heating



**Dimensions** 900 x 380mm (WxH)



View the Video at www.gazco.com/skope

# skope inset

- Chromalight Immersive LED system
- Three different flame options: Amber, Blue, Amber with Blue Accent ٠
- Flames and fuel effect lighting can be enjoyed without the heat •
- 13 Different fuel bed lighting colours
- Choice of fuel effects that can be mixed and matched including Logs, grey & clear Pebbles and large & small Crystal-Ice
- Thermostatic remote control for ambient heating



Dimensions 1100 x 380mm (WxH)














# skope inset



- Chromalight Immersive LED system
- Three different flame options: Amber, Blue, Amber with Blue Accent •
- Flames and fuel effect lighting can be enjoyed without the heat
- 13 Different fuel bed lighting colours
- Choice of fuel effects that can be mixed and matched including Logs, grey & clear Pebbles and large & small Crystal-Ice
- Thermostatic remote control for ambient heating



Dimensions 1400 x 380mm (WxH)



# skope inset 195R

- Chromalight Immersive LED system
- Three different flame options: Amber, Blue, Amber with Blue Accent
- Flames and fuel effect lighting can be enjoyed without the heat
- 13 Different fuel bed lighting colours
- Choice of fuel effects that can be mixed and matched including Logs, grey & clear Pebbles and large & small Crystal-Ice
- Thermostatic remote control for ambient heating



View the Video at www.gazco.com/skope

Dimensions

2000 x 380mm (WxH)



# skope outset fires



Designed to offer a multi-sided view of the mesmerising flames and lighting effects, Skope Outset models can be installed as three-sided or two-sided fires. Thanks to their versatile design, Skope Outsets are perfect for a bespoke focal point installation to suit your interior, and can be finished in various materials, from wood surrounds to tiles, for the perfect centrepiece.

# dimensions

	Width	Height	Depth
skope outset 70w	700mm	352mm	238mm
skope outset 110w	1100mm	352mm	238mm

Dimensions given are those overall visible upon installation. For more detailed technical information please see pages 32 -33.

## key features









- Can be installed as a two sided or three sided fire
- Chromalight Immersive LED system •
- Three different flame options: Amber, Blue, Amber with Blue Accent
- Flames and fuel effect lighting can be enjoyed without the heat
- 13 Different fuel bed lighting colours
- Choice of fuel effects that can be mixed and matched including Logs, grey & clear Pebbles and large & small Crystal-Ice •
- Thermostatic remote control for ambient heating .
- Optional base trim



Dimensions 700 x 352 x 238mm (WxHxD)





# skope outset

- Can be installed as a two sided or three sided fire
- Chromalight Immersive LED system •
- Three different flame options: Amber, Blue, Amber with Blue Accent
- Flames and fuel effect lighting can be enjoyed without the heat •
- 13 Different fuel bed lighting colours
- Choice of fuel effects that can be mixed and matched including Logs, grey & clear Pebbles and large & small Crystal-Ice
- Thermostatic remote control for ambient heating
- Optional base trim

.



Dimensions 1100 x 352 x 238mm (WxHxD)











# trento suites for skope outset fires

Creating a designer Skope installation can be as easy as simply hanging your fire on the wall with the range of Trento Suites. Each Trento Suite features clean and stylish floating shelves for a statement finish that completely houses your fire. Available for both the Outset 70W and 110W fires, the Trento is offered in various configurations (shown overleaf) to suit your interior, allowing you to install your Skope Outset as either a centrally positioned three-sided fire or asymmetrically positioned two-sided corner fire.

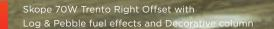






# trento suites

as stylish as they are easy to install




30

Both 70W and 110W Skope Outset fires can be installed as three-sided or two-sided corner fires. For two-sided corner installations, the Trento Left Offset and Trento Right Offset Suites can be positioned with the flush end against the corner of the room, as shown on page 30.

For perfect symmetry, the Trento Central offers a balanced style that positions the fire in the middle of the Suite. Alternatively, the Left and Right Offset Trento options provide a strikingly asymmetric installation. Depending on your choice of installation, contrasting black Decorative Columns and End Caps can be added to complete your Skope Trento and heighten appeal.





# trento configuration options

- 1 Trento Centred Suite for three-sided central fire
- 2 Trento Centred Suite with Decorative Columns for three-sided central fire
- 3 Trento Right Offset Suite for two-sided right corner
- 4 Trento Right Offset Suite with Decorative Column for two-sided right corner
- 5 Trento Left Offset Suite for two-sided left corner
- 6 Trento Left Offset Suite with Decorative Column for two-sided left corner
- 7 Trento Right Offset Suite with Decorative Column and End Cap for two-sided off-centre
- 8 Trento Left Offset Suite with Decorative Column and End Cap for two-sided off-centre

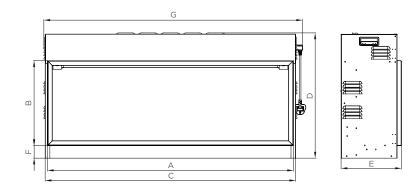
# technical information

# skope inset fires

Product Code	Description	Flame Viewing Area (w x h)	Heat Output
210-009	Skope 85R Inset Electric Fire	850 x 330mm	1.00-2.00kW
210-017	Skope 105R Inset Electric Fire	1050 x 330mm	1.00-2.00kW
210-023	Skope 135R Inset Electric Fire	1350 x 330mm	1.00-2.00kW
210-031	Skope 195R Inset Electric Fire	1950 x 330mm	1.00-2.00kW

## skope inset dimensions

All dimensions in mm



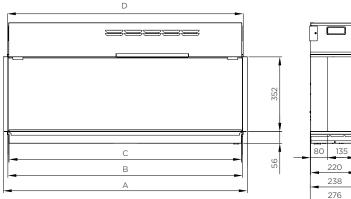
	А	В	С	D	Е	F	G
Scope 85R Inset Electric Fire	900	380	920	560	270	56	957
Scope 105R Inset Electric Fire	1100	380	1120	560	270	56	1157
Scope 135R Inset Electric Fire	1400	380	1420	560	270	56	1457
Scope 195R Inset Electric Fire	2000	380	2020	560	270	56	2057

# skope outset fires

Product Code	Description	Flame Viewing Area (w x h)	Heat Output
210-040	Skope 70w Outset Electric Fire	700 x 330mm	1.00-2.00kW
210-056	Skope 110w Outset Electric Fire	1100 x 330mm	1.00-2.00kW

### skope outset dimensions

All dimensions in mm





Skope 110W Outset Electic Fire 1154 1110 1100 1116

### skope outset options

	Product Code
Decorative Column - Black	910-216
End Cap - Black	910-227

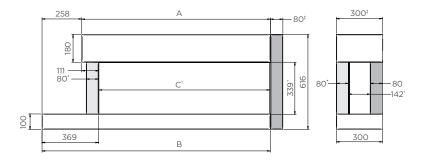
### outset trim options

#### Product Code

70W Outset left decorative trim	910-091
70W Outset right decorative trim	910-102
70W Outset centre decorative trim	910-113
110W Outset left decorative trim	910-124
110W Outset right decorative trim	910-135
110W Outset centre decorative trim	910-146

# trento surround offset

### offset installation dimensions



\*Decorative Column / ‡End Cap / †Flame picture viewing area

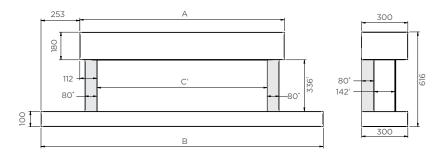
	Product Code	А	В	С
70W Trento Left Offset Suite - White	910-157	825	1083	700 <sup>+</sup>
70W Trento Right Offset Suite - White	910-162	825	1083	700 <sup>†</sup>
110W Trento Left Offset Suite - White	910-183	1225	1483	1110 <sup>+</sup>
110W Trento Right Offset Suite - White	910-191	1225	1483	1110 <sup>+</sup>

### trento offset options

	Product Code
Decorative Column - Black	910-216
End Cap - Black	910-227

# trento surround central

central installation dimensions



\*Decorative Column / \*Flame picture viewing area

	Product Code	А	В	С
70W Trento Left Centre Suite - White	910-170	934	1440	700 <sup>+</sup>
110W Trento Left Centre Suite - White	910-203	1334	1840	1110 <sup>+</sup>

### trento central options

	Product Code
Decorative Column - Black	910-216


# Gazco electric fires and stoves

In addition to the wide selection of electric fires shown in this brochure, Gazco also offers a number of other electric fires and stove ranges, which are covered in separate dedicated brochures. Whether you want to achieve a contemporary look or traditional interior, Gazco has the perfect solution whatever your style or budget.

Ask your local retailer for more information or download the brochure from **www.gazco.com.** 











Gazco pursue a policy of continuous product improvement, therefore, whilst our products are correct at the time of the photography, we reserve the right to make alterations and amendments. Exact product details should be discussed with your retailer at the time of purchase. Gazco gratefully acknowledges the assistance of the following companies with photographic settings:

Furnishings and Ornaments:- www.furniturevillage.co.uk; www.romo.com; www.debenhams.com; www.eelectique.co.uk; www.ibeorangetree.co.uk; www.justshutters.co.uk; www.homebase.co.uk; www.lauraashley.com; www.faginsantiques.com; www.eelectique.co.uk; www.justshutters.co.uk; www.ibeorangetree.co.uk; www.lauraashley.com; www.faginsantiques.com; www.eelectique.co.m; www.graceandgloryhome.co.uk; www.stbridgetnurseries.co.uk; www.ashorejewellery.co.uk; www.farmington.co.uk; www.ashorejewellery.co.uk; www.farmington.co.uk; www.ashorejewellery.co.uk; www.farmington.co.uk; www.ashorejewellery.co.uk; www.farmington.co.uk; www.ashorejewellery.co.uk; www.farmington.co.uk; www.ashorejewellery.com; www.farmington.co.uk; www.farmington.co.uk; www.ashorejewellery.com; www.farmington.co.uk; www.farmin



Fire Your Imagination

Gazco Limited, Osprey Road, Sowton Industrial Estate, Exeter, Devon, England EX2 7JG

Tel: 01392 261900 • Fax: 01392 444148 • Export Sales: 00 44 1392 261990

Email: info@gazco.com • www.gazco.com



Ref: GZSKOPE0218